

VER. 2025.01

Authenticity

Helmet - Side-hinged Visored Bascinets

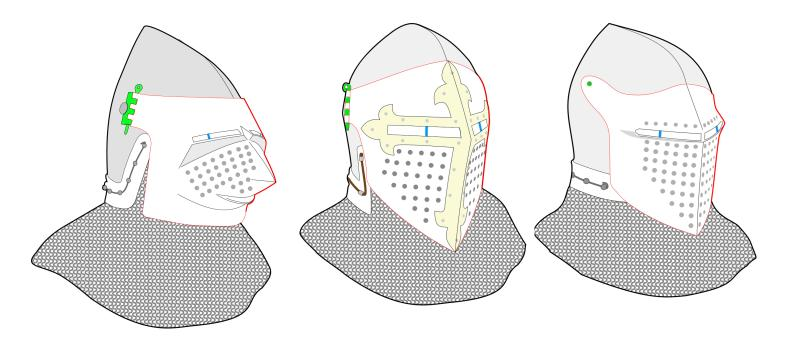
Helmet - Side-hinged Visored Bascinets

Table of Contents

1. Definition	2
2. Historical Sources and Datation	3
2.1. Sugarloaf	
2.2. Transitional Style Helmets	
2.2.1. Romance of Alexander, Spoleto, and Other Flat-faced Bascinets	
2.2.2. Houndskull/Hundsgugel Style Bascinets	5
2.3. 15th-century Style Helmets	
3. Requirements	
3.1. General Requirements	7
3.2. Visor requirements	7
3.3. Eye Slots	7
3.4. Aventail	
3.5. Others	8
4. Approved Reproductions	9
4.1. Sugarloaf	
4.2. Romance of Alexander, Spoleto, and Other Flat-faced Bascinets	
4.3. Houndskull/Hundsgugel Style Bascinets	
4.4. Great Bascinets	
5. Denied Reproductions	
6. Change log	

1. Definition

- Side-hinged visored bascinets are helmets with movable visors attached to the dome
 with hinges at the temples, in contrast to center-mounted hinges on the forehead. This
 type of helmet was very popular in Western Europe from 1350 to 1450. Such helmets
 are designed to be worn as primary head protection, and the design of the visor is
 made to deflect strikes.
- Side-hinged visored bascinets use a solid metal visor to protect the face, attached on the sides by hinges.
- Side-hinged visored bascinets were used from the early 14th century to 1450 across all of Western Europe. The shape of the visor will evolve throughout time..



2. Historical Sources and Datation

2.1. Sugarloaf

- Sugarloaf helmets are one of the earliest types of side-hinged visored bascinets. It
 appears in the beginning of the 14th century and includes a solid chin protection,
 derived from Great Helms design.
- Sugarloaf helmets are **approved** for 14th-century armor.
- Sugarloaf helmets are **denied** for transitional armor and 15th-century armor.




BL Royal 6 E IX Address in verse to Robert of Anjou, King of Naples - 1335/1340 - Italy

2.2. Transitional Style Helmets

- In the middle of the 14th century, bascinets with a side-hinged visor began to be depicted in miniatures and art. They include a longer visor with no chin plate (such as sugarloaf) and will represent the majority of helmets until the middle of the 15th century.
- Transitional style helmets are **approved** for 14th-century and transitional armor.
- Transitional style helmets are **denied** for 15th-century armor.

2.2.1. Romance of Alexander, Spoleto, and Other Flat-faced Bascinets These helmets are based on period art:

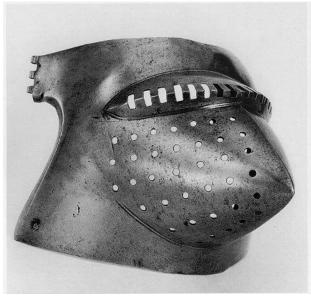


- A: Spoleto church 1370/1380 Italy
- **B**: Codex Balduini Trevirensis 1341 Germany
- C: Morgan Library 1390-1399 France
- **D**: Holkham Bible 1327/1335 England
- **E**: Romance of Alexander- 1338 England

2.2.2. Houndskull/Hundsgugel Style Bascinets

These helmets are very common at this time. Many originals survived and are displayed in museums.





1400-1410 - Kunsthistorisches Museum Wien - Austria





Bodleian Library - 1400/1425 - England



Les Grandes Chroniques de France - 1400/1425 - France

2.3. 15th-century Style Helmets

At the edge of the 15th century, an evolution of previous bascinets was developed. The great bascinet encompasses an increased neck protection that makes itvery safe. Some extant artifacts are displayed in museums.







В

A: Musée de l'Armée, Paris - 1400/1420 - France

B: Musées des Beaux Arts, Dijon - 1400/1420 - France

C: Doges Palace, Venice - 1380/1390 - Italy

3. Requirements

3.1. General Requirements

- Reproductions must closely resemble the appearance and proportions of a side-hinged bascinet source.
- Any metal part of the helmet must conform to the Armors and weapons Aesthetics and decorations document.
- Any textile or leather part of the helmet must conform to the Textiles and Leather document.

3.2. Visor requirements

- The visor must not be too long or too short, it must conform to the proportions of historical sources.
- The hinges must be reproduced as per historical sources.
- It is permitted to weld the visor down. A welded visor must resemble a functional removable visor.
- It is permitted to add metal plates to protect the throat. Such a plate must be strong enough to endure full-contact fighting and must be concealed under the aventail.
- A leather strap can be used to secure the visor.
- Breath holes should be round and must not exceed a diameter of 10mm. Breath holes
 must not be so numerous that they compromise the helm's structural integrity. It is
 acceptable to mirror breath holes to both sides.
- Breath holes of other shapes must be documented by historical sources to be permitted.

3.3. Eye Slots

- Eye slots should resemble sources for the visor.
- Eye slots should not exceed 25mm tall to prevent any injury.
- Side-hinged visored bascinets with two (2) eye slots are permitted to add up to two (2) externally riveted eye bars or buhurt-optimized internal eye bars per eye slot.
- Side-hinged visored bascinets with a single eye slot are permitted to add up to five (5) buhurt-optimized eye bars: one (1) in the middle and two (2) on each side.



Example from Medieval Extreme ©

• Eye bars must conform to the Eye Bars rules document.

It is recommended to use small ocular such as the following:





BL Royal 20 C VII Chroniques de France ou de St Denis 1380/1400 - France

3.4. Aventail

- Side-hinged visored bascinets must be worn with chainmail aventails, fabric aventails, or scale aventails.
- Aventails must conform to the Aventails document.
- Aventails must be attached to the bascinet by a system of leather and vervelles, or sewn to the edges of the helmet.
- The aventail must be fastened down to the outer edge of a padded pelerine attached to the helmet liner.
- Protective plates covering the cervical spine should be hidden under the aventail. Supplemental hidden collar plates are permitted.

3.5. Others

- Side-hinged visored bascinets may be decorated in the spirit of medieval styles, such as an orle, torse, decorated aventails (with copper/brass chainmail rings), vervelle covers, coat of arms badges, etc.
- Such decoration must be made in coherence with historical sources.
- Using modern and/or offensive imagery and slogans is prohibited as part of decorations or heraldry.

4. Approved Reproductions

4.1. Sugarloaf





Picture from Age of Craft ©

Picture from Forge of Svan ©

4.2. Romance of Alexander, Spoleto, and Other Flat-faced Bascinets





Pictures from Master Uley ©



Pictures from Medieval Extreme ©







Pictures from The Medieval Things ©



Picture from Zoom en Lice ©

4.3. Houndskull/Hundsgugel Style Bascinets





Pictures from The Medieval Things ©



Picture from Medieval Extreme ©

4.4. Great Bascinets



Picture from The Medieval Things ©

5. Denied Reproductions



Too many eye bars, not painted in black. Eye slots are too tall, the safest option is to choose a helmet with thinner eye slots as per sources.



Additional plate must be concealed



Design of the bottom of the visor does not reproduce historical sources.

Pictures from The Medieval Things ©

6. Change log

Below, we will keep track of all the changes made over the lifetime of this document. This way, all our members can see how the documents are changing over time.

December-2024: -Add Document has been created